

# **KOMFORT S5 230**

Heat and energy recovery air handling units

# Features

- Air handling units for efficient supply and exhaust ventilation in flats, houses, cottages and other buildings.
- Heat recovery minimizes ventilation heat losses during cold season and reduces air conditioner load during hot season.
- Controllable air exchange provides the best indoor microclimate.
- Compatible with round Ø 125 mm air ducts.





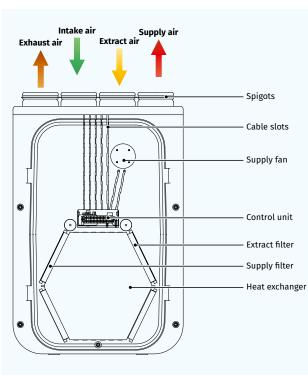


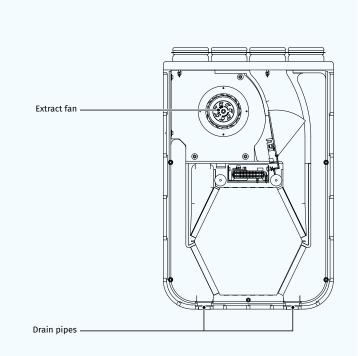
# Design

- The casing is made of expanded polypropylene (EPP) plates, 15–30 mm thick, possessing high heat- and sound-insulating properties.
- The unit is equipped with service panels for convenient maintenance of filters and heat exchanger.
- The spigots are located at the top of the unit and are rubber sealed for airtight connection to the air ducts.



- Single-phase three-speed external rotor motors with centrifugal impellers and forward curved blades.
- Integrated motor overheating protection with automatic restart.





EPP HEAT AND ENERGY RECOVERY AIR HANDLING UNITS

# Heat recovery

- The KOMFORT S5 230 unit is equipped with a plate counter-flow polystyrene heat exchanger for heat recovery. The unit condensate is collected and drained to the drain pan under the heat exchanger.
- The KOMFORT S5 230-E unit is equipped with an enthalpy plate counter-flow heat exchanger for energy (heat and humidity) recovery. Due to humidity recovery condensate is not generated in the enthalpy heat exchanger.
- The air flows are completely separated in the heat exchanger. Thus smells and contaminants are not transferred from the extract air to the supply air.
- Heat recovery is based on heat and/or humidity transfer through the heat exchanger plates. In the cold season supply air is heated in the heat exchanger by transferring the heat energy of warm and humid extract air to the cold fresh air. Heat recovery minimizes ventilation heat losses and heating costs respectively.
- In the warm season the heat exchanger performs reverse and intake air is cooled in the heat exchanger by the cool extract air. That reduces operation load on air conditioners and saves electricity.

#### **FREEZE PROTECTION**

• The freeze protection of the heat exchanger is activated by shutdown on the supply fan as follows: in case of freezing danger communicated by the temperature sensor the supply fan turns off for the time required for defrosting of the heat exchanger with the warm extract air flow. After freezing danger is no longer imminent, the unit reverts to the standard operation mode.

### **Designation key**

Series	Spigot modification	Casing modification	Rated air flow [m³/h]	Heat exchanger type	Control
KOMFORT	S: vertically directed spigots	5: expanded polypropylene	230	_: heat recovery -E: energy recovery	<b>S3:</b> mechanical speed switch CDP-3/5 <b>S4:</b> sensor speed switch SGR-3/1

## Overall dimensions [mm]

Model	D	В	Н	H1	L
KOMFORT S5 230(-E) S3/S4	125	590	852	893	316

# Air filtration

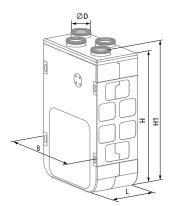
• The built-in G4 supply filter and G4 extract filter provide air filtration. • A F8 supply filter (specially ordered accessory) may be used for efficient supply air filtration.

# Control and automation

- The units have integrated control system based on the mechanical three-speed speed switch CDP-3/5 (KOMFORT S5 230 S3) or sensor three-speed speed switch SGR-3/1 (KOMFORT S5 230 S4) and power cable with mains plug.
- The control unit is integrated in the unit casing.
- The power and ground cables are connected to the control unit via the cable glands on the side of the unit.

# Mounting

- The units are designed for wall and floor mounting.
- The universal casing design provides left- and right-sided mounting.











33

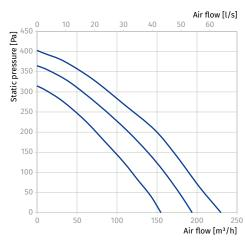


# Technical data

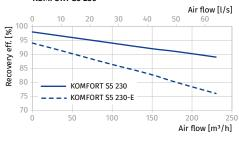
Parameters	KOMFORT 55 230 S3 KOMFORT 55 230 S4	KOMFORT S5 230-E S3 KOMFORT S5 230-E S4				
Supply voltage [V / 50 (60) Hz]	1 ~ 230	1 ~ 230				
Power [W]	163	163				
Current [A]	0.7	0.7				
Maximum air flow [m³/h (l/s)]	230 (64)	230 (64)				
RPM [min <sup>-1</sup> ]	2720	2720				
Sound pressure level at a distance of 3 m [dBA]	35	35				
Transported air temperature [°C]	-25+40	-25+40				
Casing material	EPP	EPP				
Insulation	15-26 mm EPP	15-26 mm EPP				
Extract filter	G4	G4				
Supply filter	G4 (option: F8)	G4 (option: F8)				
Connected air duct diameter [mm]	125	125				
Weight [kg]	13	13.5				
Heat recovery efficiency [%]	87-98	72-94				
Heat exchanger type	counter-flow	counter-flow				
Heat exchanger material	polystyrene	enthalpy				
SEC class	В	С				
ErP	2016	2016				

Sound power level,	Total	Octave frequency band [Hz]						LpA 3 m	LpA 1 m		
A-weighted	Iotai	63	125	250	500	1000	2000	4000	8000	сря з ш	сратт
LwA to supply inlet [dBA]	82	65	63	65	80	74	74	68	64		
LwA to supply outlet [dBA]	66	60	56	55	63	58	49	40	33		
LwA to exhaust inlet [dBA]	82	64	67	71	81	77	79	75	67		
LwA to exhaust outlet [dBA]	70	51	64	62	68	60	60	50	42		
LwA to environment [dBA]	56	39	47	46	54	46	46	44	40	35	45

Data provided for point 1 of the air flow diagram







Calculation of air temperature downstream of the heat exchanger:

# $t = t_{outd} + k_{hr} \times (t_{extr} - t_{outd}) / 100,$

where

 $t_{outd} - outdoor air temperature [°C] \\ t_{extr} - extract air temperature [°C] \\ K_{hr} - heat exchanger efficiency (according to the diagram) [%]$ 



Accessories

	KOMFORT S5 230 S3 KOMFORT S5 230 S4	KOMFORT S5 230-E S3 KOMFORT S5 230-E S4
G4 panel filter	FP 264x182x18 G4	FP 264x182x18 G4
F8 panel filter	FP 264x182x18 F8	FP 264x182x18 F8
Syphon kit	SFK 20x32	-